

Investor Presentation





VISION

Banking on Relationships forever

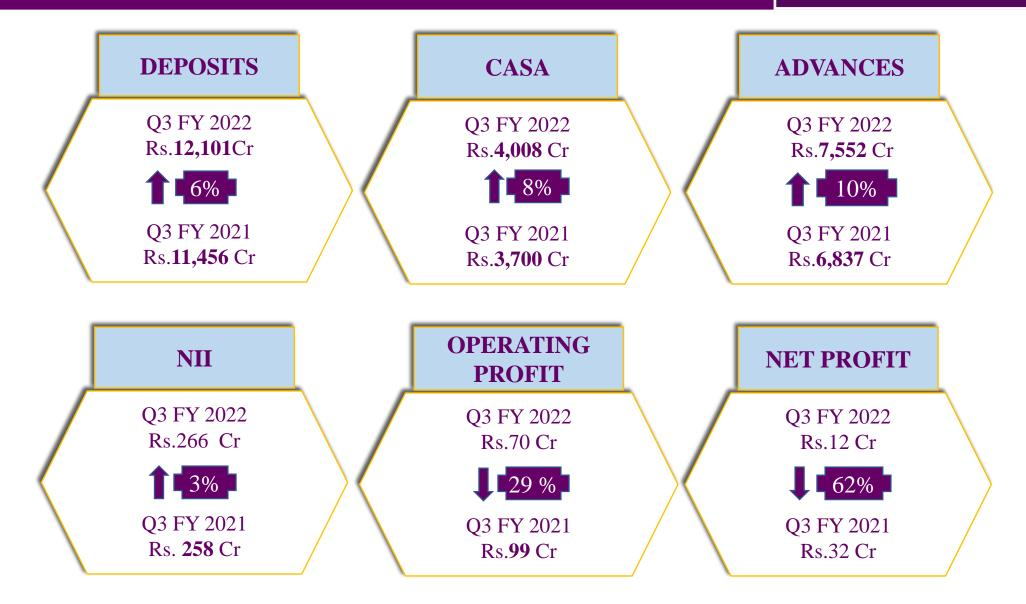
MISSION

To Become a Strong and Innovative Bank with Integrity and Social Responsibility to Maximize Customer Satisfaction as well as that of the Employees, Shareholders and the Society.

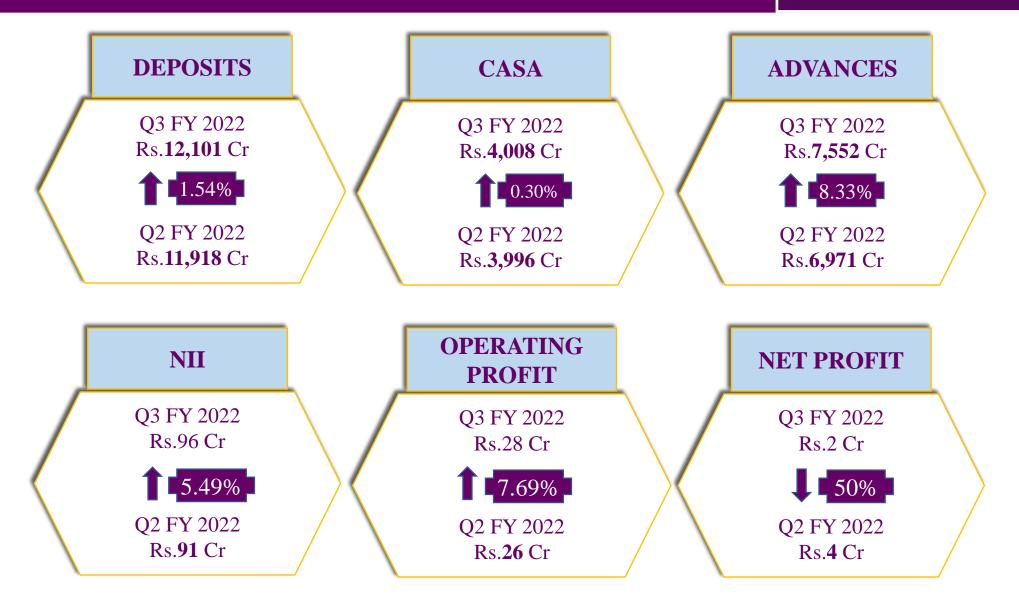
≻Incorporated in 1927 at Thrissur, Kerala. Over the 94 years that followed, Bank has earned the trust and goodwill of clients.

>520 touch points including 245 branches, 258 ATMs and 17 BCs across 14 States and 1 Union Territory; our focus has always been on customer services and personalized relationships. Total Employees : 1686

Operating Performance - YoY



Operating Performance – QoQ



Key Highlights



Key Highlights

Total business of the bank Rs.19,653 Crs as on 31st December 2021 registering YoY growth of 7.44%.

Deposits grew by 5.63% to reach Rs.12,101 Crs as on 31st December 2021 from Rs.11,456 Crs as on 31st December 2020.

Retail Deposits of the bank registered a growth of 3.12% to reach Rs.6,183 Crs as on 31st December 2021.

CASA grew by 8.31% on YOY basis.

Gross advance recorded a growth of 10.45% to reach Rs.7,552 Crs as on 31.12.2021.

Advance under SME and Agricultural sector grew by 19.83% and 8.24% to reach Rs.1,148 Crs and Rs.762 Crs respectively.

CD ratio improved from 59.68% to 62.41% on YOY basis.

Net Interest Income has improved by 2.91% to reach Rs.265.89 Crs on YOY basis.

Digital transactions touched 62%.



Rs. in Crore

Particulars	Q3-FY 22 9 Months	Q3-FY 21 9 Months	Y-0-Y (%)	Q3-FY 22 3 Months	Q2-FY 22 3 Months	Q-0-Q (%)
Interest Income	682	718	(5)	235	229	3
Interest Expenses	416	460	(10)	139	138	1
Net Interest Income	266	258	3	96	91	5
Non Interest Income	100	102	(2)	35	38	(8)
Operating Expenses	296	261	13	102	102	0
Operating Profit	70	99	(28)	28	26	8
Provisions and Contingencies	58	67	(13)	26	22	18
Net Profit	12	32	(63)	2	4	(50)

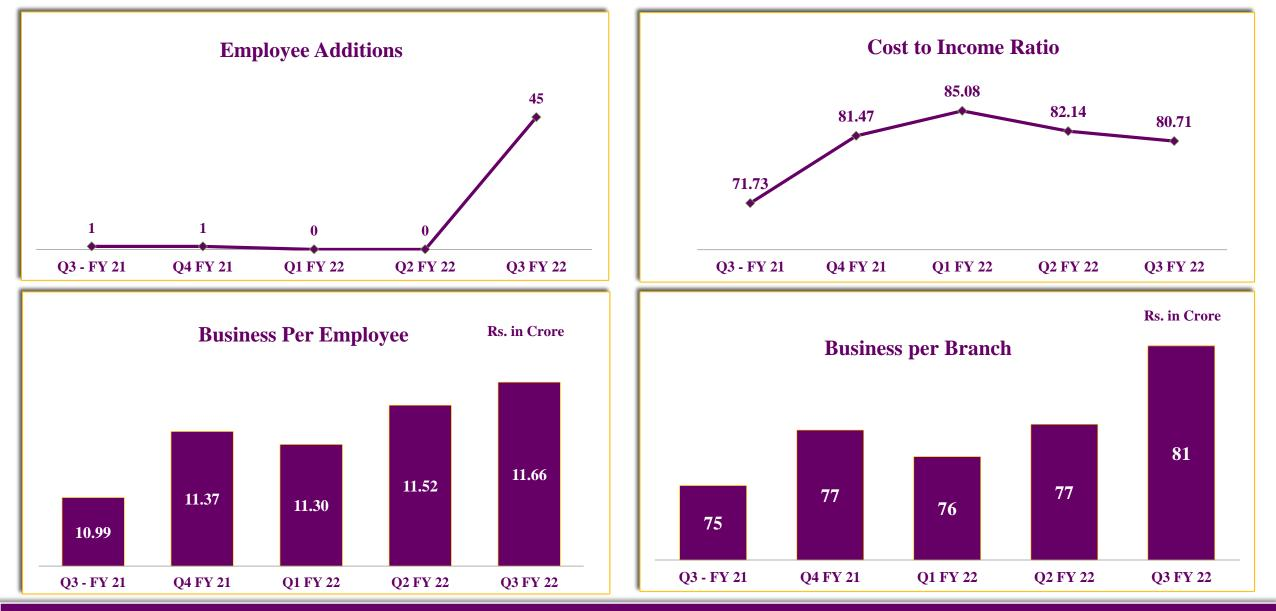
Net Interest Income

DhanlaxmiBank



Operating Efficiency

DhanlaxmiBank



Rs. in Crore

Particulars	31.12.2020 (Reviewed)	31.03.2021 (Audited)	30.09.2021 (Reviewed)	31.12.2021 (Reviewed)	
CAPITAL AND LIABILITIES					
Capital	253	253	253	253	
Reserves and Surplus	606	611	622	624	
Deposits	11456	11712	11918	12101	
Borrowings	150	150	150	250	
Other Liabilities and Provisions	343	371	289	280	
TOTAL	12808	13097	13232	13508	
ASSETS					
Cash and Balances with Reserve Bank of India	480	602	596	614	
Balances with Banks and Money at call and short notice	740	383	487	32	
Investments	4150	4439	4594	4735	
Advances	6512	6787	6696	7259	
Fixed Assets	208	225	223	222	
Other Assets*	718	661	636	646	
TOTAL	12808	13097	13232	13508	
* Out of Which RIDF/RHF/MSME Deposits	285	268	247	264	
Contingent Liabilities	469	413	413	489	
Bills for collection	302	301	305	309	

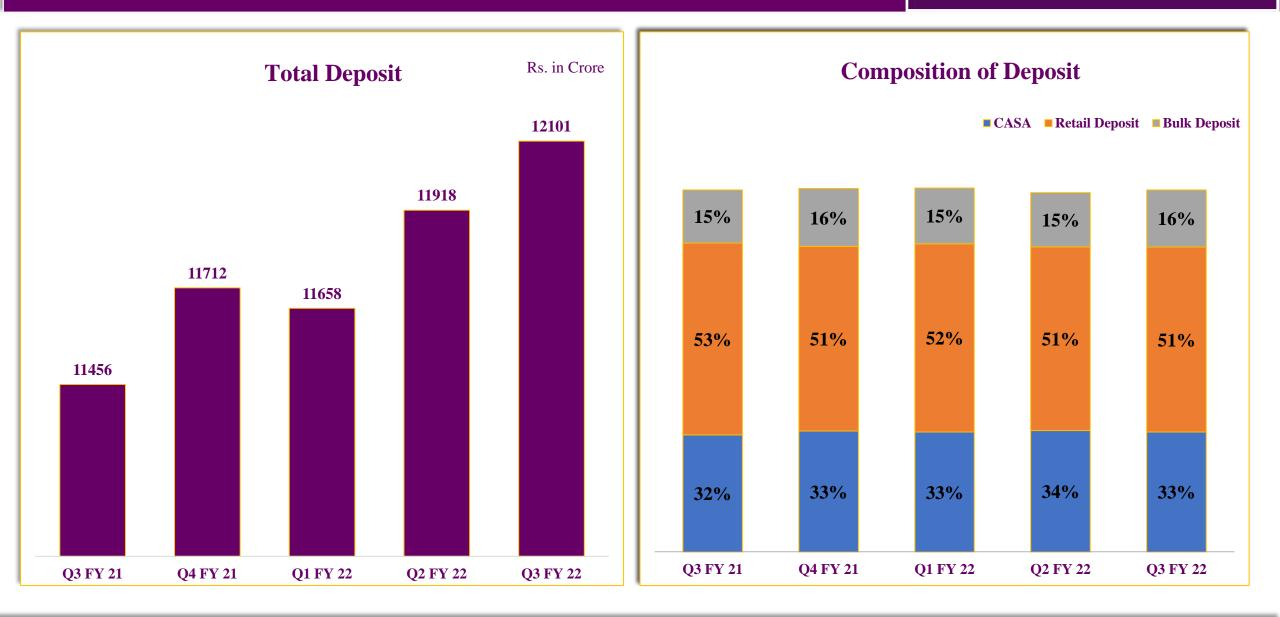
Indicators



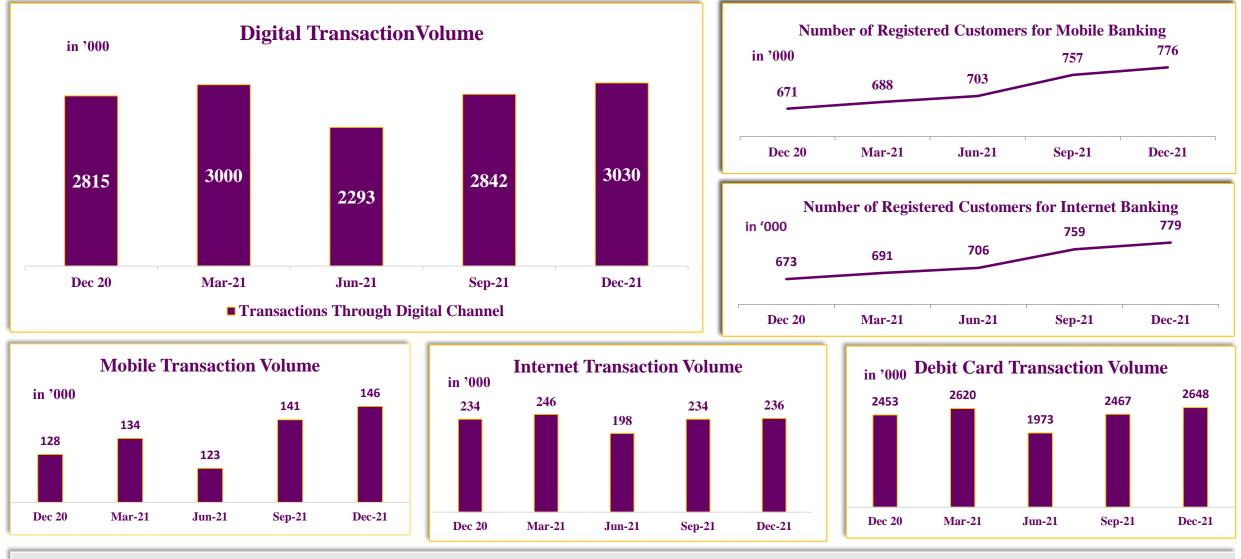
Rs. in Crore

Particulars	Q3 FY 21	Q4 FY 21	Q1 FY 22	Q2 FY 22	Q3 FY 22
Yield on Advances (%)	10.29	9.99	9.12	9.56	9.62
Yield on Investments (%)	5.71	5.57	5.09	5.10	5.18
Cost of Deposits (%)	5.28	5.22	4.64	4.60	4.56
Cost of Funds (%)	5.39	5.28	4.75	4.70	4.67
Net Interest Margin (%)	2.95	2.82	2.66	2.85	2.94
Cost/Income Ratio (%)	72.58	81.01	85.04	82.05	80.71
Return on Assets (%)	0.34	0.29	0.21	0.16	0.13
Return on Equity (%)	4.93	4.30	3.13	2.38	1.95
EPS (%)	1.26	1.47	0.27	0.41	0.51
Book Value (Rs)	33.94	34.15	34.42	34.57	34.66
Market Capitalisation	369.40	375.22	400.27	409.88	375.72
CRAR Basel III (%)	14.16	14.47	14.57	13.64	13.13
Core CRAR	10.99	11.31	11.75	10.98	10.52
RWA Basel III (in Cr)	5990.18	6057.22	5812.44	6115.45	6388.36
Ratio of RWA to Total Assets	46.77	46.25	45.00	46.22	47.29
Provision Coverage Ratio	92.68	74.20	75.66	74.18	77.55

Deposit Composition



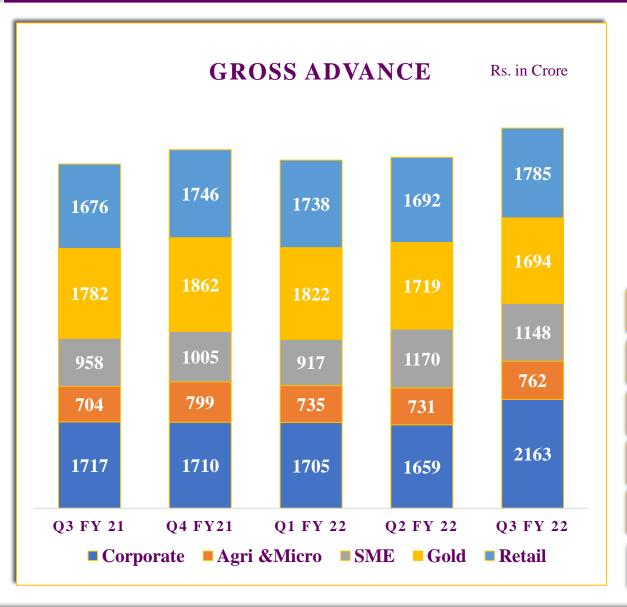
Digital Banking



Banks performance in Digital Transaction rated as "Good" in the score card as on June 2021 published by Ministry of Electronic and Information Technology.

Composition of Loan Book





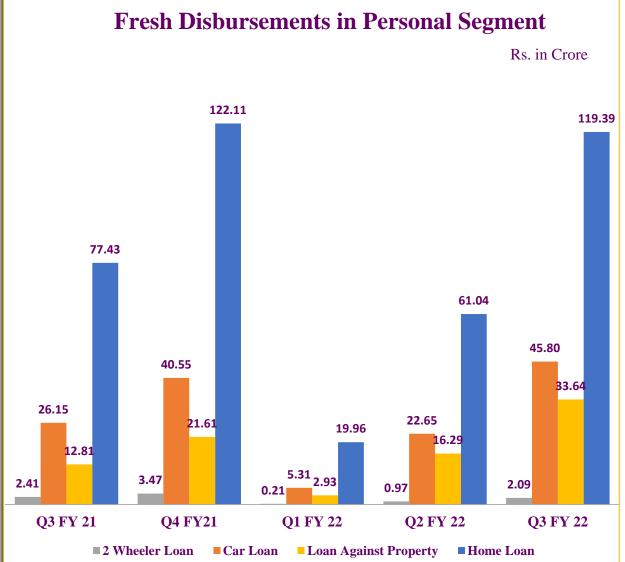
ADVANCES Q3 FY 2022 Rs.7,552 Cr 10% **O3** FY 2021 Rs.6,837 Cr **New Initiatives** Government Business – Empanelled by RBI as Agency Bank Introduced T-Bill linked products for AAA rated corporates Contractors Bill discounting facility through Digital Platform - Empanelled by Govt. of Kerala Launched Dhanam PRS (Loan against Paddy Receipts issued by Supplyco)


Implemented the Credit Guarantee Scheme for MFIs

Introduced Wi-Fi enabled Dhan Namaste Credit Card

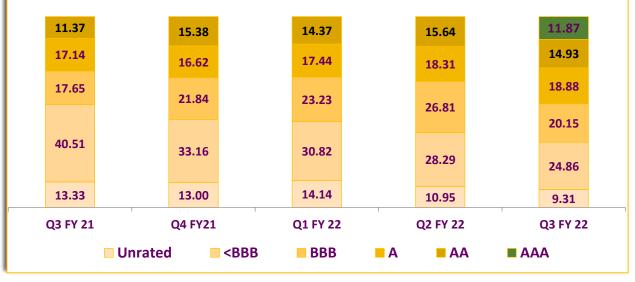
Composition of Loan Book

DhanlaxmiBank



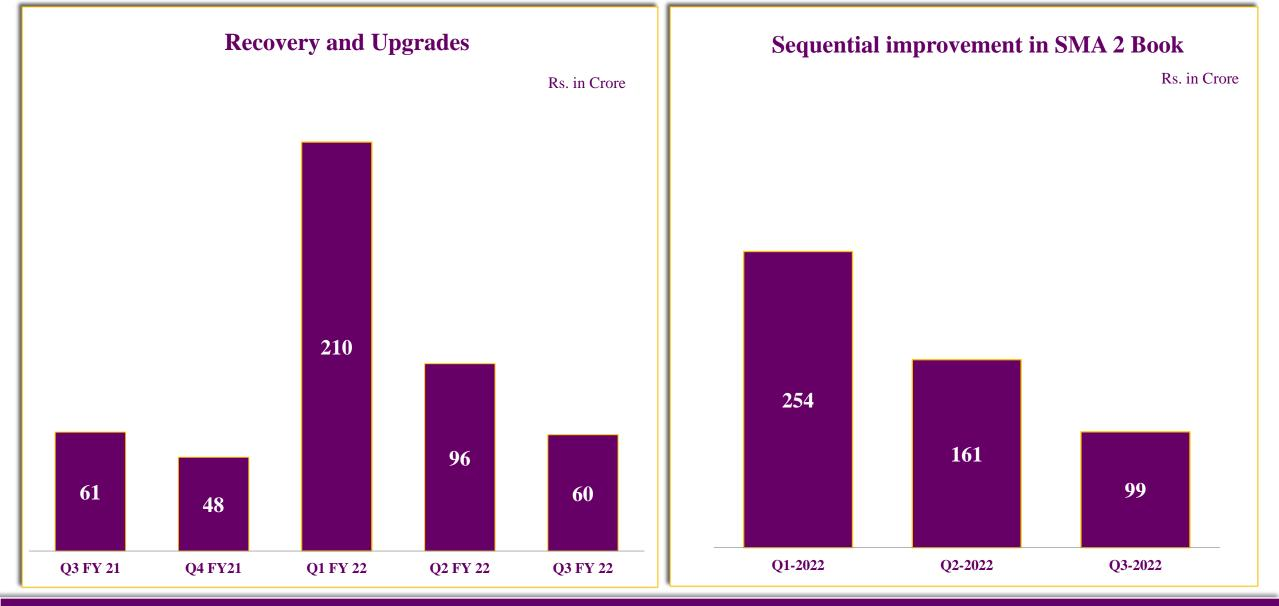


Rating Profile of Corporate Loan Book Exposures Rs 15 Cr and above (in %)



Concentrated efforts in recoveries and Collections





Non Performing Assets

Gross NPA % 9.23 9.27 8.67 7.55 5.78					1.11	4.76	Net N 4.5	/	1.92	3.83	
Dec 20	Mar-2	21 Jun	-21 Se	p-21 I	Dec-21	Dec-20) Mar-2	21 Jun	-21 Se	ep-21	Dec-21
	Gross	NPA		Rs. in	n Crs		Net l	NPA		Rs. ii	n Crs
	Dec-20	Mar-21	Jun-21	Sep-21	Dec-21		Dec-20	Mar-21	Jun-21	Sep-21	Dec-21
Opening	449	395	657	642	604	Opening	111	72	323	301	330
Additions	7	310	194	136	25	Additions	5	284	160	108	21
Deductions	61	48	210	173	60	Deductions	44	34	182	80	73
Closing	395	657	642	604	570	Closing	72	323	301	330	278

Capital Composition

Q3 FY 22		■ 1	'ier 1 🗖 🗖	lier II
672	3.17	3.16	2.83	2.66
167				
6388	11	11.31	11.75	10.98
	167	167	167 11 11.31	3.17 3.10 167 11 11 11.31

14.16

Q3 FY 21

14.47

Q4 FY 21

14.57

Q1 FY 22

13.64

Q2 FY 22

- Strong capital Comfort with a CRAR of **13.13%** as on 31.12.2021.
- Tier I ratio of **10.52%**

13.13

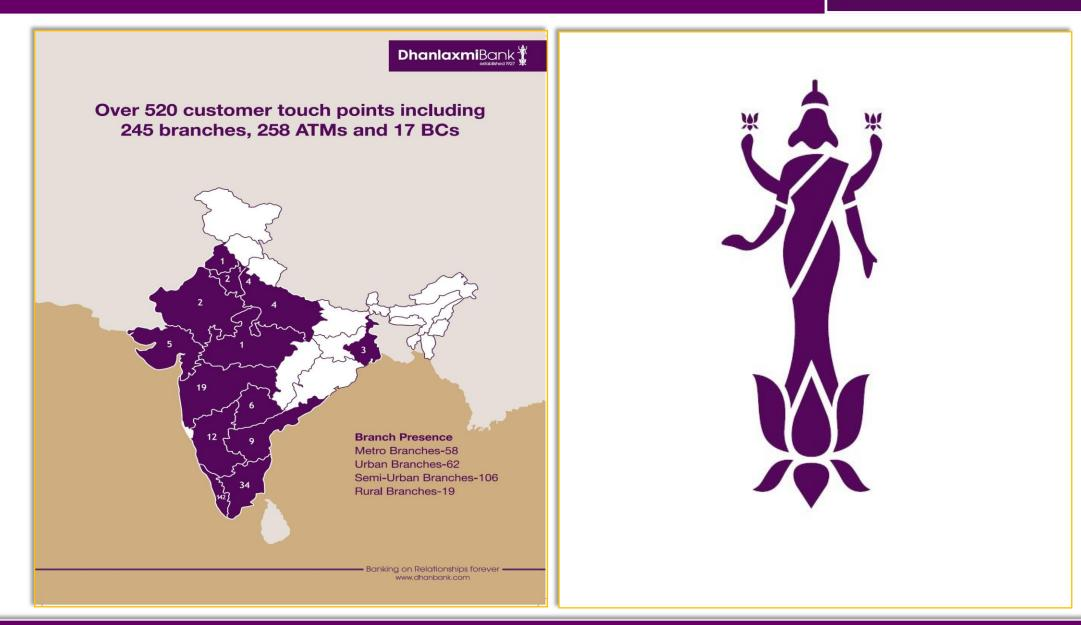
Q3 FY 22







Branch Network



Strong Management Team

Strong Management Team

Mr. Shivan J.K, Managing Director & CEO

- Bachelor in Agriculture and MBA & CAIIB; More than 37 years of experience in Retail, Agri, Corporate, International & Forex operations.
- Was Chief General Manager of Stressed Assets Resolution Group of State Bank of India and worked with EY India as Senior Advisor.

Mr. L. Chandran, General Manager

- A post graduate in Science, MBA(Finance), CAIIB and B.Ed;
- Associated with DLB for over 24 years in different capacities in various geographical areas and was Chief Risk Officer, Chief Compliance Officer, Chief Recovery Officer and Head SME (Credit Underwriting). Also worked in Government and Public Sector Financial Institution for about 7 years.

Mr. Ramesh A.J, Chief Financial Officer

- Chartered Accountant and CAIIB; More than 34 years of experience in Banking sector.
- Previously worked with SBI / SBT in Finance & Accounts, Large Value Credit intensive branches.

Mr. John Varughese, Head IT and Digital Banking

- Engineering graduate, MBA, Certified Information System Auditor (CISA) & CAIIB; Over 28 years of experience in IT & Banking including with Federal Bank.
- Worked as Chief Information Security Officer, Head Alternate Channels, Regional Head, Chief Compliance Officer and Chief Credit Officer.

Mr. Rajan Sleeba, Head- Human Resources Department

- Post Graduate in law (LLM) and CAIIB; Over 36 years of experience in banking sector including working with Federal Bank.
- Vast experience in Branch Banking, Credit and as Regional Head.

Mr. Surendran A.V, Head- Wholesale Banking

- Graduate in Science and JAIIB; More than 33 Years of experience in banking with specialization in Treasury Management for last 17 years.
- Worked as Regional Head and handled Government Business.

Strong Management Team



Mr. Santoy John, Chief Compliance Officer

- Post Graduate in Science, CISA & CAIIB and PGCP in Business Management from XIMB Bhubaneswar, previously associated with ICICI Bank and RBL Bank.
- Over 24 Years of experience covering Teaching, Retail Banking, Internal Audit, Information Security, Payment systems, Centralized Operations and Compliance.

Mr. Binoy B.S, Head- Internal Audit

- Graduate in Science, LLM & CAIIB; Over 25 years of experience in banking including working with South Indian Bank and 5 years' as a practising lawyer.
- Vast experience in Legal, Credit Sanction, Credit Monitoring and Recovery.

Mr. Satheesan V, Chief Vigilance Officer

- Graduate in Law (BAL, LLB), Master of Business Law (MBL) and MBA (International Business);
- Over 29 years experience which includes as a practicing lawyer and with Indian Overseas Bank. Has the Additional charge as Head-Legal.

Mr. Suresh M Nair, Chief Credit Officer

- Bachelor in Commerce and CAIIB; Over 40 Years of experience in Banking with SBI Group (State Bank of Travancore, State Bank of Patiala & State Bank of India).
- Vast experience in Corporate Credit, SME, Stressed assets & Project Finance.

Mr. Gurumurthy R.K, Head Treasury

- Commerce Graduate with CAIIB
- 39 years of experience in Commercial & Investment Banking with specialization in Treasury operations for over 30 years.

Mr. Venkatesh H, Company Secretary

- A qualified Company Secretary, Chartered Accountant, Cost Accountant and Post Graduate in Commerce & JAIIB.
- Over 8 years of experience in Secretarial operations.



This presentation has been prepared by Dhanlaxmi Bank (the "Bank") solely for your information and for your use and may not be taken away, reproduced, redistributed or passed on, directly or indirectly, to any other person (whether within or outside your organization or firm) or published in whole or in part, for any purpose. By attending this presentation, you are agreeing to be bound by the foregoing restrictions and to maintain absolute confidentiality regarding the information disclosed in these materials.

The information contained in this presentation does not constitute or form any part of any offer, invitation or recommendation to purchase or subscribe for any securities in any jurisdiction, and neither the issue of the information nor anything contained herein shall form the basis of, or be relied upon in connection with, any contract or commitment on the part of any person to proceed with any transaction. This presentation is not and should not be construed as a prospectus (as defined under Companies Act, 1956) or offer document under the Securities and Exchange Board of India (Issue of Capital and Disclosure Requirements) Regulation, 2009, as amended, or advertisement for a private placement or public offering of any security or investment. The information contained in these materials has not been independently verified. No representation or warranty, express or implied, is made and no reliance should be placed on the accuracy, fairness or completeness of the information and opinions are in all events, not current after the date of the presentation. The recipients of this presentation are subject to risks and uncertainties that could cause actual results or financial conditions or performance or industry results to differ materially from those that may be inferred to being expressed in, or implied by, such statements. Such forward-looking statements are not indicative or guarantees of future performance. Any forward-looking statements, projections and industry data made by third parties included in this presentation are not adopted by the Bank, and the Bank is not responsible for such third party statements and projections. This presentation may not be all inclusive and may not contain all of the information that you may consider material. The information presented or contained in these materials is subject to change without notice. Neither the Bank nor any of its affiliates, advisers or representatives accepts liability whatsoever for any loss howsoever arising from any information presented or contained i

This presentation is for general information purposes only, without regard to any specific objectives, financial situation or informational needs of any particular person. The Bank may alter, modify or otherwise change in any manner the content of this presentation, without obligation to notify any person of such change or changes.

THIS PRESENTATION DOES NOT CONSTITUTE OR FORM ANY PART OF ANY OFFER, INVITATION OR RECOMMENDATION TO PURCHASE OR SUBSCRIBE FOR ANY SECURITIES IN THE UNITED STATES OR ELSEWHERE



THANK YOU